<u>A GENDA</u>

A regular meeting of the Board of Trustees of the Waxahachie Firemen's Relief and Retirement (FR&R) Fund to be held at Waxahachie Fire Station No. 1, 407 Water Street, Waxahachie, Texas, Texas, on *Monday, May 9, 2022 at 8:30 a.m.*

BOARD MEMBERS:	Gary Myers, Chairman
	Matt Dorsey, Vice Chairman
	Scott Safford, Secretary
	Doug Barnes, Mayor
	Chad Tustison, Finance Director
	Lee Statham
	Phillip Young

1. Call to Order

- 2. **Public Comments:** Persons may address the Waxahachie Firemen's Relief and Retirement (FR&R) Fund on any issues. This is the appropriate time for citizens to address the Waxahachie Firemen's Relief and Retirement (FR&R) Fund on any concern whether on this agenda or not. In accordance with the State of Texas Open Meetings Act, the Waxahachie Firemen's Relief and Retirement (FR&R) Fund may not comment or deliberate such statements during this period, except as authorized by Section 551.042, Texas Government Code.
- 3. Consent Agenda

All matters listed under Item 3, Consent Agenda, are considered to be routine by the Board Members and will be enacted by one motion. Approval of the Consent Agenda authorizes the Chairman to execute all matters necessary to implement each item. Any item may be removed from the Consent Agenda for separate discussion and consideration by any Board Member.

- a. Minutes of the regular Firemen's Relief & Retirement Fund meeting of April 11, 2022
- b. Annuity checks for FR&R Retirees and other disbursements for the month of June 2022
- 4. Consider and act on invoice from RHI for GASB 67/68 consulting fee
- 5. Consider and act on invoice from Helen Duval for services from October 2021-February 2022
- 6. Consider and act on a rate change for Helen Duval
- 7. Consider and act on new money manager
- 8. Consider and act on new Investment Policy Statement
- 9. Consider and act on rebalancing the portfolio

- 10. Hear update on cost for document shredding
- 11. Hear request from Fire Marshal John Rodgers requesting exception on benefits and take action
- 12. Set next meeting date and time of Firemen's Relief and Retirement Fund Board

13. Adjourn

The Waxahachie Firemen's Relief and Retirement Fund reserves the right to go into Executive Session on any posted item.

This meeting location is wheelchair-accessible. Parking for mobility impaired persons is available. Any request for sign interpretive services must be made forty-eight hours ahead of the meeting. To make arrangements, call the City Secretary at 469-309-4006 or (TDD) 1-800-RELAY TX

Notice of Potential Quorum One or more members of the Waxahachie City Council may be present at this meeting. No action will be taken by the City Council at this meeting. Firemen's Relief and Retirement Fund April 11, 2022



A regular meeting of the Board of Trustees of the Waxahachie Firemen's Relief and Retirement (FR&R) Fund was held at Waxahachie Fire Station No. 1, 407 Water Street, Waxahachie, Texas, Texas, on Monday, April 11, 2022 at 8:30 a.m.

Members Present:	Gary Myers, Chairman
	Matt Dorsey, Vice Chairman
	Scott Safford, Secretary
	Doug Barnes, Mayor
	Chad Tustison, Finance Director
	Lee Statham
	Phillip Young

1. Call to Order

Chairman Gary Myers called the meeting to order.

2. Public Comments

Chairman Myers introduced members present.

3. Consent Agenda

- a. Minutes of the regular Firemen's Relief & Retirement Fund meeting of March 14, 2022
- b. Annuity checks for FR&R Retirees and other disbursements for the month of May 2022

Action:

Mr. Lee Statham moved to approve items a. and b. on the Consent Agenda. Secretary Scott Safford seconded, All Ayes.

4. Consider actuary report from Definiti LLC for the GASB 67 Plan Year Ended September 30, 2021 and GASB 68 City Fiscal Year Ended September 30, 2022

Chairman Myers spoke in regards to GASB noting the actuary report is for FR&R and FR&R members submit the report to the City.

Action:

Secretary Scott Safford moved to approve the actuary report from Definiti LLC for GASB 67 Plan Year Ended September 30, 2021 and GASB 68 City Fiscal Year Ended September 30, 2022. Finance Director Chad Tustison seconded, All Ayes.

5. Review and consider the September 30, 2021 audit

Chairman Myers explained the State of Texas requires an annual audit. He noted an issue in regards to a refund granted to a previous member; however, the issue has been resolved.

Firemen's Relief and Retirement Fund April 11, 2022 Page 2



Action:

Secretary Scott Safford moved to approve the September 30, 2021 audit. Vice Chairman Matt Dorsey seconded, All Ayes.

6. Hear quarterly report from Claude Parenteau

The members reviewed the Balance Sheet. Chairman Myers noted the investment policy and quarterly report would be included on the May meeting agenda due to Mr. Parenteau being unable to attend the April meeting.

7. Discuss and consider revising the Investment Policy

Chairman Myers announced item 7. will be moved to the May meeting agenda.

8. Discuss and consider changes to the Plan Document

Members discussed the history of the Plan Document. Chairman Myers announced item 8. will be moved to the May meeting agenda.

9. Set next meeting date and time of Firemen's Relief and Retirement Fund Board

The Firemen's Relief and Retirement Board set their next meeting for Monday, May 9th at 8:30 a.m.

10. Adjourn

There being no further business, the meeting adjourned at 9:05 a.m.

Respectfully submitted,

Jami Bonner Assistant City Secretary



<u>MEMORANDUM</u>

TO:FR&R Board MembersFROM:Amber Villarreal, City SecretaryDATE:May 9, 2022SUBJECT:ANNUITY CHECKS

Please approve the annuity checks for the month of April for the following retirees/beneficiaries:

Alexander Donald Alexander Jeffery Bennett Don Bratcher Billy **Carrington Paul** Chenault John Cobb Sharon Crecelius Dennis Creed Lori Crow Len Evans Larry Fuller Donald Gilley Dorothy Hamilton Denise Hamilton Steven Irvin James Johnston Randy Junkin Loyd Wayne Kuykendal Terry Lewis Sammy Morgan Alan Muirhead Randal Nunn Carol Ogletree Billy Potter Randall Skipper Terry Slay Mike Sport Jeffery Sykes Jerry Tillery John Turner Sharon Turner John Olin Warren Lisa Williams Sidney Wilson Darla

TOTAL

\$89,301.94



l	BILL TO		[NVOICE	
Waxahachie Firefighters ATTN: Gary Myers PO Box 1045 Waxahachie, TX 75168		DAT	DATE		DUE DATE
		03/31/20)22	RHI-004728-INV	04/20/2022
		·	P	LAN YEAR 2021	
CONTRACT	DESCRIPTION		QTY	RATE	LINE TOTAL
115954Relief & Retirement	Consulting Fee - GASB 67/68 report		1	1,000.00	\$1,000.00
Fund	· · · · ·			the second se	

4

You may mail a check to the address on the invoice or remit via ACH to Academy Bank, ABA Number 107001481, Account Number 9203434819.

Please notate the invoice number(s) being paid on the check or ACH remittance.

We are pleased to offer the following payment methods: 1) Auto debit authorization;

2) ACH; 3) Check; 4) Forfeitures; and 5) from Plan Assets.

If you are interested, please contact billing.

HELEN R DUVALL CPA, PLLC

117 Misty Morning League City, TX 77573 (832) 620-0424 helen.duvall@cpa.com

Waxahachie Firemens' Relief &	INVOICE
Retirement Fund	
407 Water Street	Invoice Date: 15-Apr-22
Waxahachie TX 75165	Invoice Number: 220415
Summary of Services: Annual report, TEXPERS, miscellaneous Investment accounting for the months of	(5 hours X \$75/hour) \$ 375.00
October 2021 - February 2022	(\$250 X 5 months) 1,250.00
	Total Invoice Amount: \$ 1,625.00

Member of AICPA

(5)

Villarreal, Amber

From: Sent: To: Subject: helen.duvall@cpa.com Thursday, April 7, 2022 10:27 AM Gary Myers Raise

[EXTERNAL SENDER] – This email may be from an untrusted source. Links and attachments within this email may be at greater risk of being malicious or threating in nature. If this is an unexpected email, please contact the sender via phone to verify authenticity prior to opening or accessing contents.

May I please have a raise? It's certainly negotiable but I was thinking \$75 per month, which equates to one hour of my time. That would change the monthly rate from \$250 to \$325. With the change in investment advisors, I find that I'm required to spend more time on the basic financials. I would still bill separately for any other work such as annual report, TexPERS surveys, etc. I am very happy to discuss this with you.

Helen R. Duvall, CPA

helen.duvall@cpa.com ph: 832.620.0424 fax: 832.632.6926

PRIVILEGED AND CONFIDENTIAL

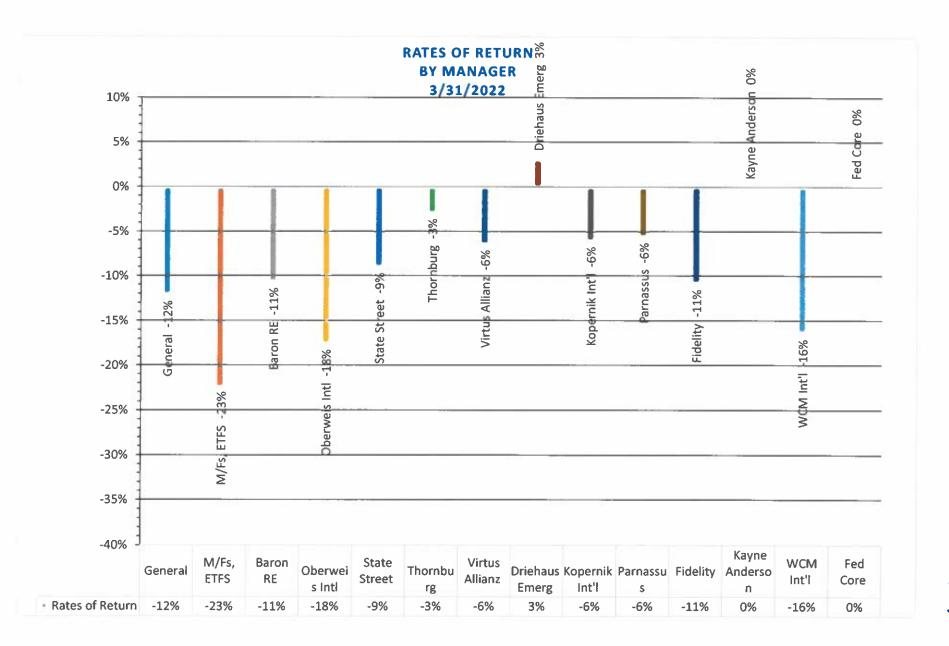
This communication and any accompanying documents are confidential and privileged. They are intended for the sole use of the addressee. If you receive this transmission in error, you are advised that any disclosure, copying, distribution, or the taking of any action in reliance upon this communication is strictly prohibited. Moreover, any such disclosure shall not compromise or waive the attorneyclient, accountant-client, or other privileges as to this communication or otherwise. If you have received this communication in error, please contact me at the above email address.

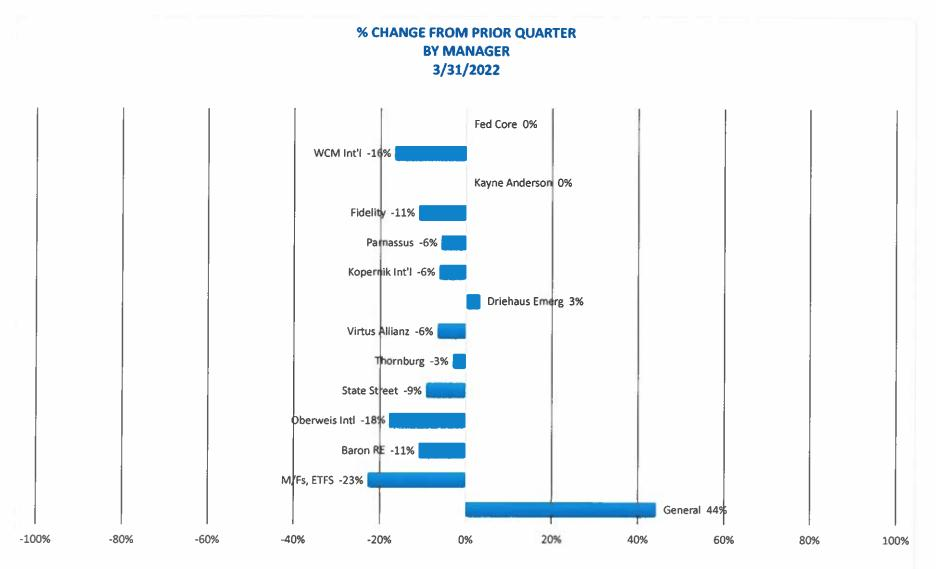
SUMMARY OF ASSETS - MARKET VALUE 3/31/2022

							Equ	lties			_		
							M/F -	M/F-	M/F-		M/F-		
		% of Total			Domestic	Int'i Common	Domestic Real	Domestic Lg	Domestic	M/F - Int'l	Domestic Fixed	M/F -	Accrued
		Assets	Totals	Cash	Common Stock	Stock	Estate	Cap	Sm/Mid Cap	Developed	Income	Alternatives	Income
19200	General	2% \$	397,226	\$ 397,182	\$ -	\$ -	\$ -	\$ -	\$ -	\$ -	\$ -	\$ - 5	44
19201	M/Fs, ETFS	0%	11,268	11,266	-	-	-	-	-	-	-	-	1
19201.1	Baron RE	7%	1,648,017	-	-	-	1,648,017	-	•	-	-	-	•
19201.2	Oberweis Intl	5%	1,073,160	-	-			-	•	1,073,160	-	-	
19201.3	State Street	10%	2,238,004	-	-		-	-	2,238,004	•	-	-	-
19201.4	Thornburg	19%	4,374,448			1.5	÷.	-		-	4,361,998	-	12,450
19201.5	Virtus Allianz	4%	1,004,139			22	-	-	-	-	1,004,139	-	-
19201.6	Driehaus Emer	9%	1,988,718	-			-	-	•	-	-	1,988,718	-
19202	Kopernik Int'l	9%	1,972,976	56,236			-	-	-	1,916,733	-	•	7
19203	Parnassus	12%	2,840,881	1,553		-	-	2,839,328	-	-	-	-	0
19204	Fidelity	14%	3,128,416	9,486		-	-	2,089,928	-	-	1,027,261	-	1,740
19205	Kayne Andersc	0%	495	495		-	-		-	-	•	-	0
19206	WCM Int'l	9%	2,051,396	30,723	240,985	1,779,266	2	14	20		-	-	422
19207	Fed Core	0%	86,534	86,523	-	-	-	-	-	-	-		11
19208	BX Breif II	0%	29,846	29,843	-	-	-	-	-	-	-	-	4
		100% \$	22,845,525	\$ 623,307	\$ 240,985	\$ 1,779,266	\$ 1,648,017	\$ 4,929,256	\$ 2,238,004	\$ 2,989,893	\$ 6,393,398	\$ 1,988,718 \$	14,679
-	m Prior Qtr by Typ m Prior Qtr by Typ		(1,732,368) -7%	\$ 99,533 19%	· · · · · · · ·			\$ (487,435) -9%		\$ (357,968) -11%		\$ 60,233 \$ 3%	12,574 597%

			Rate of		
			return (net of		
		% Change	all plan		
		from Prior Qtr	expenses)		Totals
19200	General	44%	-12%	\$	397,226
19201	M/Fs, ETFS	-23%	-23%		11,268
19201.1	Baron RE	-11%	-11%		1,648,017
19201.2	Oberweis Intl	-18%	-18%		1,073,160
19201.3	State Street	-9%	-9%		2,238,004
19201.4	Thornburg	-3%	-3%		4,374,448
19201.5	Virtus Allianz	-6%	-6%		1,004,139
19201.6	Driehaus Emer	3%	3%		1,988,718
19202	Kopernik Int'l	-6%	-6%		1,972,976
19203	Parnassus	-6%	-6%		2,840,881
19204	Fidelity	-11%	-11%		3,128,416
19205	Kayne Anderso	0%	0%		495
19206	WCM Int'l	-16%	-16%		2,051,396
19207	Fed Core	0%	0%		86,534
19208	BX Breif II	27279%	27279%		29,846
		-7%	-8%	\$:	22,845,525

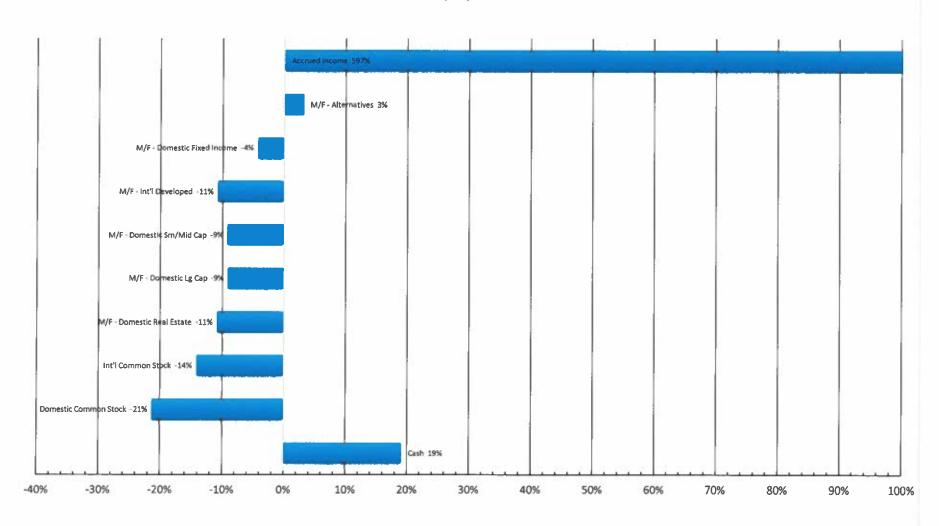
9



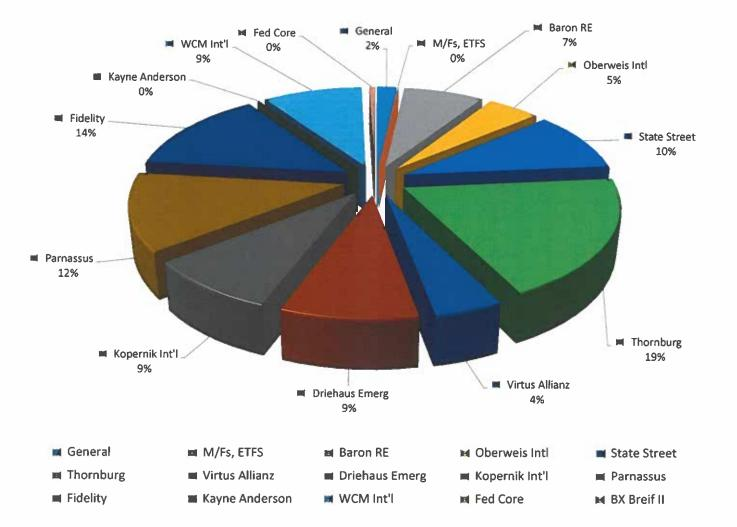


Ð

% CHANGE FROM PRIOR QUARTER BY INVESTMENT TYPE 3/31/2022

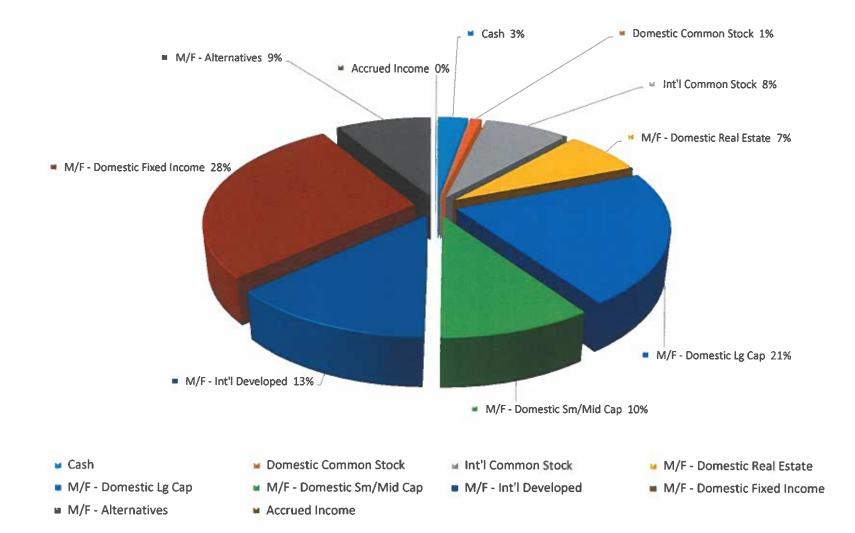


9



SUMMARY OF ASSETS BY MANAGER 3/31/2022

SUMMARY OF ASSETS BY INVESTMENT TYPE 3/31/2022



Waxahachie Firemens R&R Fund Balance Sheet As of March 31, 2022

	19201.6 DRIEHAU	19201.5 VIRTUS A	19201.4 THORNB	19201.3 STATE ST	19201.2 OBERWEI	19201.1 BARON RE
ASSETS					······	
Current Assets						
Other Current Assets						
12000 · Cash & Money Mkt Accts	0.00	0.00	0.00	0.00	0.00	0.00
22000 · Due to Broker	0.00	0.00	0.00	0.00	0.00	0.00
15000 · Accrued Income	0.00	0.00	12,451.04	0.00	0.00	0.00
Total Other Current Assets	0.00	0.00	12,451.04	0.00	0.00	0.00
Total Current Assets	0.00	0.00	12,451.04	0.00	0.00	0.00
Other Assets						
16580 · M/F-Domestic Fixed Income	0.00	1,004,138.70	4,361,998.02	0.00	0.00	0.00
16590 · M/F-Int'l Developed	0.00	0.00	0.00	0.00	1,073,160.25	0.00
16515 · M/F-Domestic Sm/Mid Cap	0.00	0.00	0.00	2,238,003.89	0.00	0.00
16600 · M/F-Domestic Real Estate	0.00	0.00	0.00	0.00	0.00	1,648,017.47
16650 · M/F-Alternatives	1,988,718.28	0.00	0.00	0.00	0.00	0.00
17100 · Corporate Stocks	0.00	0.00	0.00	0.00	0.00	0.00
17300 · Mutual funds	0.00	0.00	0.00	0.00	0.00	0.00
Total Other Assets	1,988,718.28	1,004,138.70	4,361,998.02	2,238,003.89	1,073,160.25	1,648,017.47
TOTAL ASSETS	1,988,718.28	1,004,138.70	4,374,449.06	2,238,003.89	1,073,160.25	1,648,017.47
LIABILITIES & EQUITY Equity						
32000 - Assets Held in Trust	1,928,485.03	1,062,905.75	4,516,742.82	2,642,620.91	1.351.910.84	1,697,499.69
Net Income	60,233.25	(58,767.05)	(142,293.76)	(404,617.02)	(278,750.59)	(49,482.22)
Total Equity	1,988,718.28	1,004,138.70	4,374,449.06	2,238,003.89	1,073,160.25	1,648,017.47
TOTAL LIABILITIES & EQUITY	1,988,718.28	1,004,138.70	4,374,449.06	2,238,003.89	1,073,160.25	1,648,017.47

These financial statements are intended to present the Fund's investments at market value and are not intended to be a complete representation of the Fund's assets, liabilities, or equity. Neither are they intended to represent the complete results of operations of the Fund.

Management has elected to omit substantially all the disclosures, the statement of cash flows, and the supplementary information required by accounting principles generally accepted in the United States of America. If the omitted disclosures, the statement of cash flows, and the required supplementary information were included in the financial statements, they might influence the user's conclusions about the Fund's financial position, results of operations, and cash flows. Accordingly, the financial statements are not designed for those who are not informed about such matters.

These financial statements have not been subjected to an audit, review, or compilation, and no assurance is expressed on them.

1

Waxahachie Firemens R&R Fund Balance Sheet As of March 31, 2022

	049769 BX BRIEF II	143566 OMNIBUS	19200 GENERAL	19201 M/Fs, ETFS	19202 KOPERNIK	19203 PARNASSUS
ASSETS			· · · · ·			· · · · ·
Current Assets						
Other Current Assets						
12000 · Cash & Money Mkt Accts	0.00	0.00	397,181.93	11,266.48	56,235.73	1,552.88
22000 - Due to Broker	0.00	0.00	0.00	0.00	0.00	0.00
15000 · Accrued Income	0.00	0.00	44.38	0.00	6.98	0.19
Total Other Current Assets	0.00	0.00	397,226.31	11,266.48	56,242.71	1,553.07
Total Current Assets	0.00	0.00	397,226.31	11,266.48	56,242.71	1,553.07
Other Assets						
16580 · M/F-Domestic Fixed Income	0.00	0.00	0.00	0.00	0.00	0.00
16590 · M/F-Int'l Developed	0.00	0.00	0.00	0.00	0.00	0.00
16515 · M/F-Domestic Sm/Mid Cap	0.00	0.00	0.00	0.00	0.00	0.00
16600 · M/F-Domestic Real Estate	0.00	0.00	0.00	0,00	0.00	0.00
16650 · M/F-Alternatives	0.00	0.00	0.00	0.00	0.00	0.00
17100 · Corporate Stocks	0.00	0.00	0.00	0.00	0.00	0.00
17300 · Mutual funds	0.00	0.00	0.00	0.00	1,916,733.18	2,839,327.79
Total Other Assets	0.00	0.00	0.00	0.00	1,916,733.18	2,839,327.79
TOTAL ASSETS	0.00	0.00	397,226.31	11,266.48	1,972,975.89	2,840,880.86
LIABILITIES & EQUITY Equity						
32000 · Assets Held in Trust	29.098.19	2.369.61	64.179.27	(2,627,255.86)	2,091,367.60	2,765,553,66
Net Income	(29,098.19)	(2,369.61)	333.047.04	2,638,522.34	(118,391.71)	75,327.20
Total Equity	0.00	0.00	397,226.31	11,266.48	1,972,975.89	2,840,880.86
TOTAL LIABILITIES & EQUITY	0.00	0.00	397,226.31	11,266.48	1,972,975.89	2,840,880.86

These financial statements are intended to present the Fund's investments at market value and are not intended to be a complete representation of the Fund's assets, liabilities, or equity. Neither are they intended to represent the complete results of operations of the Fund.

Management has elected to omit substantially all the disclosures, the statement of cash flows, and the supplementary information required by accounting principles generally accepted in the United States of America. If the omitted disclosures, the statement of cash flows, and the required supplementary information were included in the financial statements, they might influence the user's conclusions about the Fund's financial position, results of operations, and cash flows. Accordingly, the financial statements are not designed for those who are not informed about such matters.

These financial statements have not been subjected to an audit, review, or compilation, and no assurance is expressed on them.

2

ھ

Waxahachie Firemens R&R Fund Balance Sheet As of March 31, 2022

ASSETS Current Assets Other Current Assets 12000 · Cash & Money Mkt Accts 22000 · Due to Broker 15000 · Accrued Income Total Other Current Assets Total Current Assets	9,485.98 0.00 1,740.43 11,226.41 11,226.41	19205 KAYNE AN 495.07 0.00 0.06 495.13 495.13	19206 WCM INTL 63.035.08 (32,311.75) 421.95 31,145.28 31,145.28	19207 FED CORE 86,522.92 0.00 10.74 86,533.66	19208 BX BREIF 29,842.69 0.00 3.70 29,846.39	655,618.76 (32,311.75) 14,679.47
Current Assets Other Current Assets 12000 · Cash & Money Mkt Accts 22000 · Due to Broker 15000 · Accrued Income Total Other Current Assets	0.00 1,740.43 11,226.41	0.00 0.06 495.13	(32,311.75) 421.95 31,145.28	0.00 10.74	0.00 3.70	(32,311.75) 14,679.47
Other Current Assets 12000 · Cash & Money Mkt Accts 22000 · Due to Broker 15000 · Accrued Income Total Other Current Assets	0.00 1,740.43 11,226.41	0.00 0.06 495.13	(32,311.75) 421.95 31,145.28	0.00 10.74	0.00 3.70	(32,311.75) 14,679.47
12000 · Cash & Money Mkt Accts 22000 · Due to Broker 15000 · Accrued Income Total Other Current Assets	0.00 1,740.43 11,226.41	0.00 0.06 495.13	(32,311.75) 421.95 31,145.28	0.00 10.74	0.00 3.70	(32,311.75) 14,679.47
22000 · Due to Broker 15000 · Accrued Income Total Other Current Assets	0.00 1,740.43 11,226.41	0.00 0.06 495.13	(32,311.75) 421.95 31,145.28	0.00 10.74	0.00 3.70	(32,311.75) 14,679.47
15000 · Accrued Income Total Other Current Assets	1,740.43 11,226.41	0.06	421.95 	10.74	3.70	14,679.47
Total Other Current Assets	11,226.41	495.13	31,145.28			
	<u>`</u>			86,533.66	29,846.39	637.006.40
Total Current Assets	11,226.41	495.13	31,145.28			637,986.48
				86,533.66	29,846.39	637,986.48
Other Assets						
16580 · M/F-Domestic Fixed Income	0.00	0.00	0.00	0.00	0.00	5,366,136,72
16590 · M/F-Int'l Developed	0.00	0.00	0.00	0.00	0.00	1.073,160.25
16515 · M/F-Domestic Sm/Mid Cap	0.00	0.00	0.00	0.00	0.00	2,238,003.89
16600 · M/F-Domestic Real Estate	0.00	0.00	0.00	0.00	0.00	1,648,017,47
16650 · M/F-Alternatives	0.00	0.00	0.00	0.00	0.00	1,988,718.28
17100 · Corporate Stocks	0.00	0.00	2,020,251.15	0.00	0.00	2,020,251.15
17300 - Mutual funds	3,117,189.43	0.00	0.00	0.00	0.00	7,873,250.40
Total Other Assets	3,117,189.43	0.00	2,020,251.15	0.00	0.00	22,207,538.16
TOTAL ASSETS	3,128,415.84	495.13	2,051,396.43	86,533.66	29,846.39	22,845,524.64
LIABILITIES & EQUITY Equity			<u> </u>			
32000 · Assets Held in Trust	6,152,031.92	530.08	2,323,052.47	86,583,71	7.66	24.087.683.35
Net Income	(3,023,616.08)	(34.95)	(271,656.04)	(50.05)	29,838.73	(1,242,158.71)
Total Equity	3,128,415.84	495.13	2,051,396.43	86,533.66	29,846.39	22,845,524.64
TOTAL LIABILITIES & EQUITY	3,128,415.84	495.13	2,051,396.43	86,533.66	29,846.39	22,845,524.64

These financial statements are intended to present the Fund's investments at market value and are not intended to be a complete representation of the Fund's assets, liabilities, or equity. Neither are they intended to represent the complete results of operations of the Fund.

Management has elected to omit substantially all the disclosures, the statement of cash flows, and the supplementary information required by accounting principles generally accepted in the United States of America. If the omitted disclosures, the statement of cash flows, and the required supplementary information were included in the financial statements, they might influence the user's conclusions about the Fund's financial position, results of operations, and cash flows. Accordingly, the financial statements are not designed for those who are not informed about such matters.

These financial statements have not been subjected to an audit, review, or compilation, and no assurance is expressed on them.

3

ف)

Waxahachie Firemens R&R Fund Income Statement January through March 2022

	19201.6 DRIEHAU	19201.5 VIRTUS A	19201.4 THORNB	19201.3 STATE ST	19201.2 OBERWEI	19201.1 BARON RE
			10201.4 11101010	13201.3 OTALE ST	13201.2 ODERWEI	19201.1 DARON RE
Ordinary Income/Expense						
Income	0.00	0.00				
45003 · Change in Cost 41010 · Retirement contributions	0.00 0.00	0.00 0.00	0.00	0.00	0.00	0.00
42000 · Dividend income	0.00	1.360.44	0.00 0.00	0.00	0.00	0.00
43000 · Interest income	0.00	0.00	50,823.66	0.00 0.00	0.00	0.00
45000 · Securities Gains/(losses)	60,233.25	(71,094.17)	(184,637.62)		0.00	0.00
45000 · Securites Gallis(losses)	00,200.20	(71,094.17)	(104,037.02)	(224,308.86)	(229,537.06)	(198,690.81)
Total Income	60,233.25	(69,733.73)	(133,813.96)	(224,308.86)	(229,537.06)	(198,690.81)
Gross Profit	60,233.25	(69,733.73)	(133,813.96)	(224,308.86)	(229,537.06)	(198,690.81)
Expense						
50110 · Distribution of Benefits	0.00	0.00	0.00	0.00	0.00	0.00
50140 · Refunds/lump sum payouts	0.00	0.00	0.00	0.00	0.00	0.00
50205 · Bank Charges	0.00	0.00	0.00	0.00	0.00	0.00
50210 · Accounting services	0.00	0.00	0.00	0.00	0.00	0.00
50215 · Actuary Fees	0.00	0.00	0.00	0.00	0.00	0.00
50220 · Audit Fees	0.00	0.00	0.00	0.00	0.00	0.00
50284 · Investment Fees-Advisry/Cons	0.00	0.00	0.00	0.00	0.00	0.00
50286 · Investment Fees-Custodial Svc	0.00	0.00	0.00	0.00	0.00	0.00
50288 · Investment Fees-Funds Mgmt	0.00	0.00	0.00	0.00	0.00	0.00
Total Expense	0.00	0.00	0.00	0.00	0.00	0.00
Net Ordinary Income	60,233.25	(69,733.73)	(133,813.96)	(224,308.86)	(229,537.06)	(198,690.81)
Other Income/Expense						
Other Income						
80500 · Transfers Between Funds	0.00	0.00	0.00	0.00	0.00	0.00
Total Other Income	0.00	0.00	0.00	0.00	0.00	0.00
Net Other Income	0.00	0.00	0.00	0.00	0.00	0.00
Net Income	60,233.25	(69,733.73)	(133,813.96)	(224,308.86)	(229,537.06)	(198,690.81)

These financial statements are intended to present the Fund's investments at market value and are not intended to be a complete representation of the Fund's assets, liabilities, or equity. Neither are they intended to represent the complete results of operations of the Fund.

Management has elected to omit substantially all the disclosures, the statement of cash flows, and the supplementary information required by accounting principles generally accepted in the United States of America. If the omitted disclosures, the statement of cash flows, and the required supplementary information were included in the financial statements, they might influence the user's conclusions about the Fund's financial position, results of operations, and cash flows. Accordingly, the financial statements are not designed for those who are not informed about such matters.

These financial statements have not been subjected to an audit, review, or compilation, and no assurance is expressed on them.

4

رماً

Waxahachie Firemens R&R Fund Income Statement January through March 2022

	19200 GENERAL	19201 M/Fs, ETFS	19202 KOPERNIK	19203 PARNASSUS	19204 FIDELITY	19205 KAYNE AN
Ordinary Income/Expense						
Income						
45003 · Change in Cost	0.00	0.00	0.00	0.00	0.00	0.00
41010 · Retirement contributions	435,625.62	0.00	0.00	0.00	0.00	0.00
42000 · Dividend income	58.41	3.40	42,997.00	0.26	164.75	0.06
43000 · Interest income	0.00	0.00	0.00	0.00	5,084.65	0.00
45000 · Securities Gains/(losses)	0.00	0.00	(171,418.32)	(169,636.63)	(387,278.91)	0.00
Total Income	435,684.03	3.40	(128,421.32)	(169,636.37)	(382,029.51)	0.06
Gross Profit	435,684.03	3.40	(128,421.32)	(169,636.37)	(382,029.51)	0.06
Expense						
50110 · Distribution of Benefits	268,071.09	0.00	0.00	0.00	0.00	0.00
50140 · Refunds/lump sum payouts	2,373.10	0.00	0.00	0.00	0.00	0.00
50205 · Bank Charges	210.00	0.00	0.00	0.00	0.00	0.00
50210 · Accounting services	1,387.50	0.00	0.00	0.00	0.00	0.00
50215 · Actuary Fees	1,786.00	0.00	0.00	0.00	0.00	0.00
50220 · Audit Fees	7,472.98	0.00	0.00	0.00	0.00	0.00
50284 · Investment Fees-Advisry/Cons	3,000.00	0.00	0.00	0.00	0.00	0.00
50286 · Investment Fees-Custodial Svc	23.02	3,295.21	159.05	219.89	245.35	0.01
50288 · Investment Fees-Funds Mgmt	0.00	0.00	0.00	0.00	0.00	0.00
Total Expense	284,323.69	3,295.21	159.05	219.89	245.35	0.01
Net Ordinary Income	151,360.34	(3,291.81)	(128,580.37)	(169,856.26)	(382,274.86)	0.05
Other Income/Expense						
Other Income						
80500 · Transfers Between Funds	(29,735.88)	0.00	0.00	0.00	0.00	0.00
Total Other Income	(29,735.88)	0.00	0.00	0.00	0.00	0.00
Net Other Income	(29,735.88)	0.00	0.00	0.00	0.00	0.00
Net Income	121,624.46	(3,291.81)	(128,580.37)	(169,856.26)	(382,274.86)	0.05

These financial statements are intended to present the Fund's investments at market value and are not intended to be a complete representation of the Fund's assets, liabilities, or equity. Neither are they intended to represent the complete results of operations of the Fund.

Management has elected to omit substantially all the disclosures, the statement of cash flows, and the supplementary information required by accounting principles generally accepted in the United States of America. If the omitted disclosures, the statement of cash flows, and the required supplementary information were included in the financial statements, they might influence the user's conclusions about the Fund's financial position, results of operations, and cash flows. Accordingly, the financial statements are not designed for those who are not informed about such matters.

These financial statements have not been subjected to an audit, review, or compilation, and no assurance is expressed on them.

5

ھ

Waxahachie Firemens R&R Fund Income Statement January through March 2022

	19206 WCM INTL	19207 FED CORE	19208 BX BREIF	TOTAL
Ordinary Income/Expense				
Income				
45003 · Change in Cost	207.10	0.00	0.00	207.10
41010 · Retirement contributions	0.00	0.00	0.00	435,625.62
42000 · Dividend income	1,643.10	14.45	3.00	46,244.87
43000 · Interest income	0.00	0.00	0.00	55,908.31
45000 · Securities Gains/(losses)	(400,958.76)	0.00	0.00	(1,977,327.89)
Total Income	(399,108.56)	14.45	3.00	(1,439,341.99)
Gross Profit	(399,108.56)	14.45	3.00	(1,439,341.99)
Expense				
50110 · Distribution of Benefits	0.00	0.00	0.00	268,071.09
50140 · Refunds/lump sum payouts	0.00	0.00	0.00	2,373.10
50205 · Bank Charges	0.00	0.00	0.00	210.00
50210 · Accounting services	0.00	0.00	0.00	1,387.50
50215 · Actuary Fees	0.00	0.00	0.00	1,786.00
50220 · Audit Fees	0.00	0.00	0.00	7,472.98
50284 · Investment Fees-Advisry/Cons	0.00	0.00	0.00	3,000.00
50286 · Investment Fees-Custodial Svc	168.06	6,48	1.50	4,118.57
50288 · Investment Fees-Funds Mgmt	4,604.46	0.00	0.00	4,604.46
Total Expense	4,772.52	6.48	1.50	293,023.70
Net Ordinary Income	(403,881.08)	7.97	1.50	(1,732,365.69)
Other Income/Expense				
Other Income				
80500 · Transfers Between Funds	0.00	0.00	29,735.88	0.00
Total Other Income	0.00	0.00	29,735.88	0.00
Net Other Income	0.00	0.00	29,735.88	0.00
Net Income	(403,881.08)	7.97	29,737.38	(1,732,365.69)

These financial statements are intended to present the Fund's investments at market value and are not intended to be a complete representation of the Fund's assets, liabilities, or equity. Neither are they intended to represent the complete results of operations of the Fund.

Management has elected to omit substantially all the disclosures, the statement of cash flows, and the supplementary information required by accounting principles generally accepted in the United States of America. If the omitted disclosures, the statement of cash flows, and the required supplementary information were included in the financial statements, they might influence the user's conclusions about the Fund's financial position, results of operations, and cash flows. Accordingly, the financial statements are not designed for those who are not informed about such matters.

These financial statements have not been subjected to an audit, review, or compilation, and no assurance is expressed on them.

2

6

Waxahachie Firemens R&R Fund Income Statement October 2021 through March 2022

Ordinary Income/Expense Income 45003 · Change in Cost 41010 · Retirement contributions 42000 · Dividend income 43000 · Interest income 45000 · Securities Gains/(losses) Total Income	0.00 0.00 0.00 0.00	0.00 0.00 181.439.05	0.00	0.00		
Income 45003 · Change in Cost 41010 · Retirement contributions 42000 · Dividend income 43000 · Interest income 45000 · Securities Gains/(losses)	0.00 0.00 0.00	0.00		0.00		
41010 · Retirement contributions 42000 · Dividend income 43000 · Interest income 45000 · Securities Gains/(losses)	0.00 0.00 0.00	0.00		0.00		
42000 · Dividend income 43000 · Interest income 45000 · Securities Gains/(losses)	0.00 0.00	+	0.00		0.00	0.00
43000 · Interest income 45000 · Securities Gains/(losses)	0.00	181 439 05	0.00	0.00	0.00	0.00
45000 · Securities Gains/(losses)		101,403.00	0.00	213,051.98	314,898.88	0.00
		0.00	69,007.78	0.00	0.00	0.00
Total Income	60,233.25	(240,206.10)	(211,301.54)	(617,669.00)	(593,649.47)	(49,482.22)
	60,233.25	(58,767.05)	(142,293.76)	(404,617.02)	(278,750.59)	(49,482.22)
Gross Profit	60,233.25	(58,767.05)	(142,293.76)	(404,617.02)	(278,750.59)	(49,482.22)
Expense						
50110 · Distribution of Benefits	0.00	0.00	0.00	0.00	0.00	0.00
50140 · Refunds/lump sum payouts	0.00	0.00	0.00	0.00	0.00	0.00
50205 · Bank Charges	0.00	0.00	0.00	0.00	0.00	0.00
50210 · Accounting services	0.00	0.00	0.00	0.00	0.00	0.00
50215 · Actuary Fees	0.00	0.00	0.00	0.00	0.00	0.00
50220 · Audit Fees	0.00	0.00	0.00	0.00	0.00	0.00
50282 · Investment Fees-Frn/Agnt Cust	0.00	0.00	0.00	0.00	0.00	0.00
50284 · Investment Fees-Advisry/Cons	0.00	0.00	0.00	0.00	0.00	0.00
50285 · Advisory Fee Rebate	0.00	0.00	0.00	0.00	0.00	0.00
50286 · Investment Fees-Custodial Svc	0.00	0.00	0.00	0.00	0.00	0.00
50288 · Investment Fees-Funds Mgmt	0.00	0.00	0.00	0.00	0.00	0.00
55825 · Conference & training expenses	0.00	0.00	0.00	0.00	0.00	0.00
55835 · Dues and Subscriptions	0.00	0.00	0.00	0.00	0.00	0.00
Total Expense	0.00	0.00	0.00	0.00	0.00	0.00
Net Ordinary Income	60,233,25	(58,767.05)	(142,293.76)	(404,617.02)	(278,750.59)	(49,482.22)
Other Income/Expense Other Income						
80500 · Transfers Between Funds	0.00	0.00	0.00	0.00	0.00	0.00
Total Other Income	0.00	0.00	0.00	0.00	0.00	0.00
Net Other Income	0.00	0.00	0.00	0.00	0.00	0.00
Net Income	60,233.25	(58,767.05)	(142,293.76)	(404,617.02)	(278,750.59)	(49,482.22)

These financial statements are intended to present the Fund's investments at market value and are not intended to be a complete representation of the Fund's assets, liabilities, or equity. Neither are they intended to represent the complete results of operations of the Fund.

Management has elected to omit substantially all the disclosures, the statement of cash flows, and the supplementary information required by accounting principles generally accepted in the United States of America. If the omitted disclosures, the statement of cash flows, and the required supplementary information were included in the financial statements, they might influence the user's conclusions about the Fund's financial position, results of operations, and cash flows. Accordingly, the financial statements are not designed for those who are not informed about such matters.

These financial statements have not been subjected to an audit, review, or compilation, and no assurance is expressed on them.

7

ھ

Waxahachie Firemens R&R Fund Income Statement October 2021 through March 2022

	049769 BX BRIEF II	143566 OMNIBUS	19200 GENERAL	19201 M/Fs, ETFS	19202 KOPERNIK	19203 PARNASSUS
Ordinary Income/Expense						
Income						
45003 · Change in Cost	0.00	0.00	0.00	0.00	0.00	0.00
41010 - Retirement contributions	0.00	0.00	882,923.78	0.00	0.00	0.00
42000 - Dividend income	619.57	0.00	70.62	11.00	115,407.98	441,833.98
43000 · Interest income	0.00	0.00	0.00	(7.60)	0.00	0.00
45000 · Securities Gains/(losses)	18.32	0.00	0.00	0.00	(233,478.56)	(366,072.03)
Total Income	637.89	0.00	882,994.40	3.40	(118,070.58)	75,761.95
Gross Profit	637.89	0.00	882,994.40	3.40	(118,070.58)	75,761.95
Expense						
50110 · Distribution of Benefits	0.00	0.00	535,816.26	0.00	0.00	0.00
50140 · Refunds/lump sum payouts	0.00	0.00	2,373.10	0.00	0.00	0.00
50205 · Bank Charges	0.00	0.00	260.00	0.00	0.00	0.00
50210 · Accounting services	0.00	0.00	0.00	0.00	0.00	0.00
50215 · Actuary Fees	0.00	0.00	0.00	0.00	0.00	0.00
50220 · Audit Fees	0.00	0.00	7,472.98	0.00	0.00	0.00
50282 · Investment Fees-Frn/Agnt Cust	. 0.00	0.00	0.00	0.00	0.00	0.00
50284 · Investment Fees-Advisry/Cons	44.01	0.00	6,000.00	0.00	0.00	0.00
50285 · Advisory Fee Rebate	(6.70)	0.00	0.00	0.00	0.00	0.00
50286 · Investment Fees-Custodial Svc	0.00	0.00	36.68	4,101.97	321.13	434.75
50288 · Investment Fees-Funds Mgmt	0.00	0.00	0.00	0.00	0.00	0.00
55825 · Conference & training expenses	0.00	0.00	0.00	0.00	0.00	0.00
55835 • Dues and Subscriptions	0.00	0.00	120.84	0.00	0.00	0.00
Total Expense	37.31	0.00	552,079.86	4,101.97	321.13	434.75
Net Ordinary Income	600.58	0.00	330,914.54	(4,098.57)	(118,391.71)	75,327.20
Other Income/Expense						
Other Income						
80500 · Transfers Between Funds	(29,698.77)	(2,369.61)	2,132.50	2,642,620.91	0.00	0.00
Total Other Income	(29,698.77)	(2,369.61)	2,132.50	2,642,620.91	0.00	0.00
Net Other Income	(29,698.77)	(2,369.61)	2,132.50	2,642,620.91	0.00	0.00
let Income	(29,098.19)	(2,369.61)	333,047.04	2,638,522.34	(118,391.71)	75,327.20

These financial statements are intended to present the Fund's investments at market value and are not intended to be a complete representation of the Fund's assets, liabilities, or equity. Neither are they intended to represent the complete results of operations of the Fund.

Management has elected to omit substantially all the disclosures, the statement of cash flows, and the supplementary information required by accounting principles generally accepted in the United States of America. If the omitted disclosures, the statement of cash flows, and the required supplementary information were included in the financial statements, they might influence the user's conclusions about the Fund's financial position, results of operations, and cash flows. Accordingly, the financial statements are not designed for those who are not informed about such matters.

These financial statements have not been subjected to an audit, review, or compilation, and no assurance is expressed on them.

8

ه

Waxahachie Firemens R&R Fund Income Statement October 2021 through March 2022

	19204 FIDELITY	19205 KAYNE AN	19206 WCM INTL	19207 FED CORE	19208 BX BREIF	TOTAL
Ordinary Income/Expense						
Income						
45003 - Change in Cost	0.00	0.00	207.10	0.00	0.00	207.10
41010 · Retirement contributions	0.00	0.00	0.00	0.00	0.00	882,923.78
42000 · Dividend income	212,897.30	0.08	5.216.11	58.00	3.00	1,485,507.55
43000 · Interest income	8,278.10	0.00	0.00	(37.91)	0.00	77,240.37
45000 · Securities Gains/(losses)	(601,565.25)	0.00	(267,463.84)	0.00	0.00	(3,120,636.44)
Total Income	(380,389.85)	0.08	(262,040.63)	20.09	3.00	(674,757.64)
Gross Profit	(380,389.85)	0.08	(262,040.63)	20.09	3.00	(674,757.64)
Expense						
50110 · Distribution of Benefits	0.00	0.00	0.00	0.00	0.00	535,816.26
50140 · Refunds/lump sum payouts	0.00	0.00	0.00	0.00	0.00	2,373.10
50205 · Bank Charges	0.00	0.00	0.00	0.00	0.00	260.00
50210 · Accounting services	0.00	0.00	0.00	0.00	0.00	0.00
50215 · Actuary Fees	0.00	0.00	0.00	0.00	0.00	0.00
50220 · Audit Fees	0.00	0.00	0.00	0.00	0.00	7,472.98
50282 · Investment Fees-Frn/Agnt Cust	0.00	0.00	373.11	0.00	0.00	373.11
50284 · Investment Fees-Advisry/Cons	0.00	0.00	0.00	0.00	0.00	6,044.01
50285 · Advisory Fee Rebate	0.00	0.00	0.00	0.00	0.00	(6.70)
50286 · Investment Fees-Custodial Svc	605.32	35.03	289.15	70.14	100.15	5,994.32
50288 · Investment Fees-Funds Mgmt	0.00	0.00	8,953.15	0.00	0.00	8,953.15
55825 · Conference & training expenses	0.00	0.00	0.00	0.00	0.00	0.00
55835 · Dues and Subscriptions	0.00	0.00	0.00	0.00	0.00	120.84
Total Expense	605.32	35.03	9,615.41	70.14	100.15	567,401.07
Net Ordinary Income	(380,995.17)	(34.95)	(271,656.04)	(50.05)	(97.15)	(1,242,158.71)
Other Income/Expense Other Income						
80500 · Transfers Between Funds	(2,642,620.91)	0.00	0.00	0.00	29,935.88	0.00
Total Other Income	(2,642,620.91)	0.00	0.00	0.00	29,935.88	0.00
Net Other Income	(2,642,620.91)	0.00	0.00	0.00	29,935.88	0.00
Net Income	(3,023,616.08)	(34.95)	(271,656.04)	(50.05)	29,838.73	(1,242,158.71)
=						

These financial statements are intended to present the Fund's investments at market value and are not intended to be a complete representation of the Fund's assets, liabilities, or equity. Neither are they intended to represent the complete results of operations of the Fund.

Management has elected to omit substantially all the disclosures, the statement of cash flows, and the supplementary information required by accounting principles generally accepted in the United States of America. If the omitted disclosures, the statement of cash flows, and the required supplementary information were included in the financial statements, they might influence the user's conclusions about the Fund's financial position, results of operations, and cash flows. Accordingly, the financial statements are not designed for those who are not informed about such matters.

These financial statements have not been subjected to an audit, review, or compilation, and no assurance is expressed on them.

9

ه

(10)



N