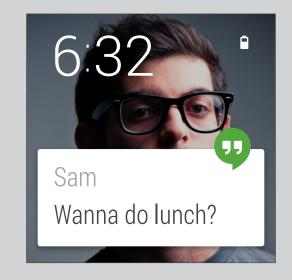


Interactive mode with hotword

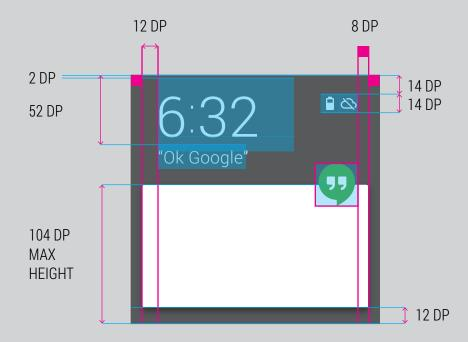


Interactive mode while device is being charged


6:32
Sam
Wanna do lunch?

Ambient mode while device is being charged






Google Custom Hotword + Indicator Position



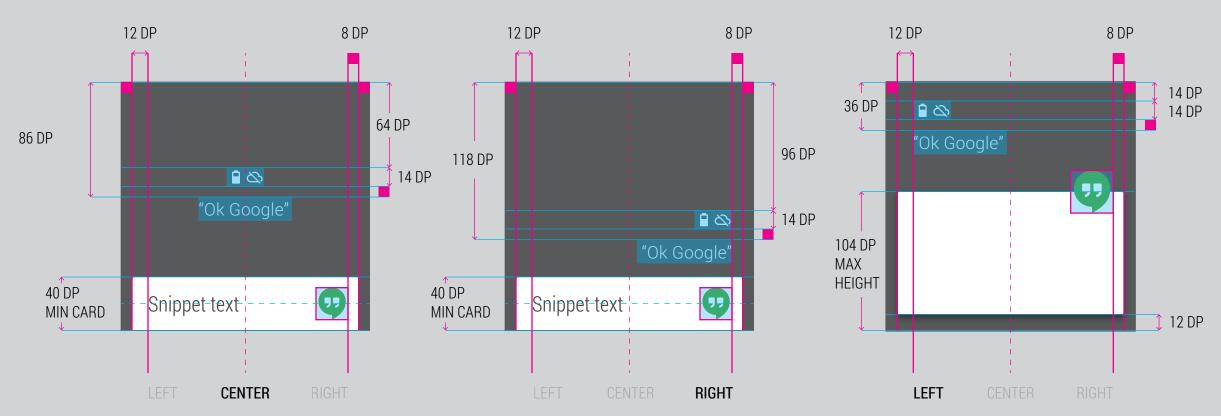
Hotword appears when entering interactive mode and disappears after 3 seconds



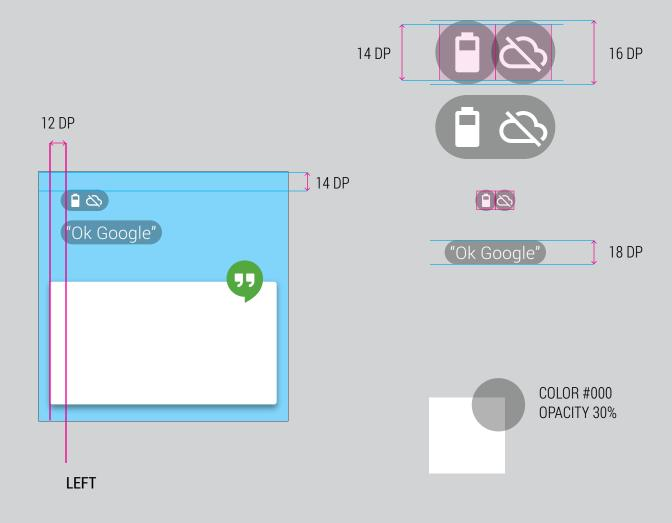
Ambient mode while device is being charged



Snippet text ROBOTO LIGHT 16 SP

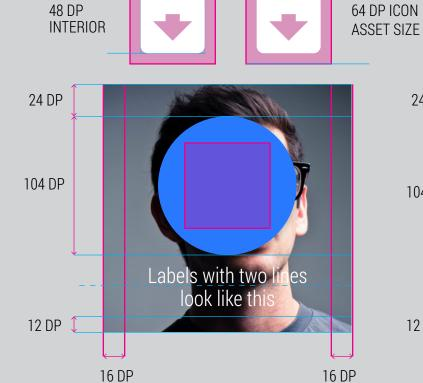


Position: MIDDLE Position: BOTTOM Position: TOP



**System indicator** background protection.

#### 8 DP BLOCK



104 DP

Archive

16 DP

Big actions use big icons.

ic\_full\_\*

24 DP


Labels with two lines look like this

ROBOTO LIGHT 16 SP

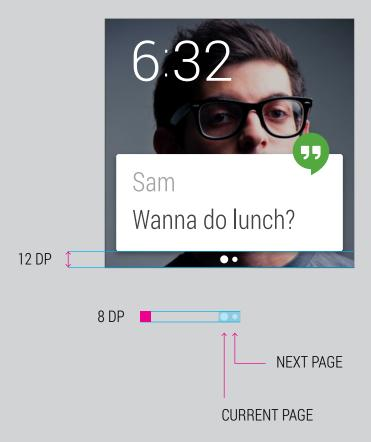
Label with one line

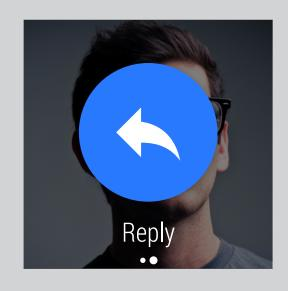
16 DP

Big action buttons cast a dark scrim over the background.
Overlay #000 at 50% opacity.

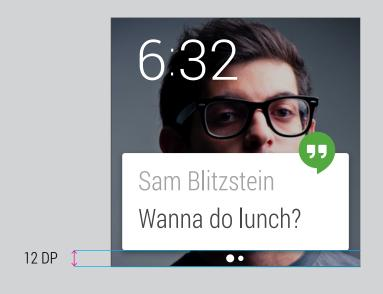




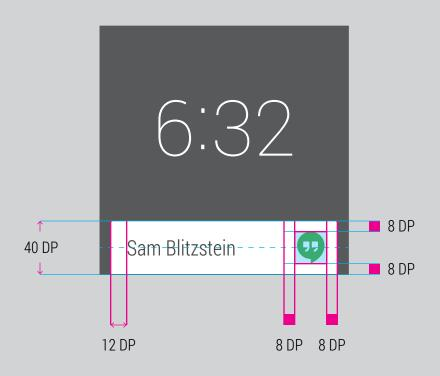




### Regular peek card




## Short peek card with custom clockface



Sam Blitzstein ROBOTO LIGHT 16 SP COLOR #434343



On long press, grow dot outward from center.



Apply 50% black on top of background.







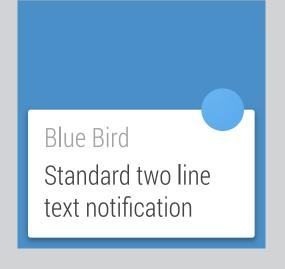


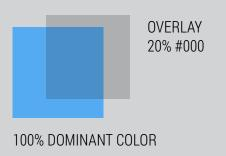
ic\_full\_cancel



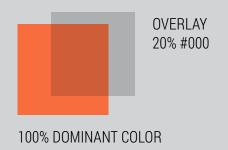
RED CIRCLE COLOR #ff5151

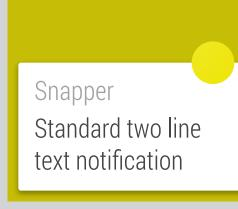
PRESSED COLOR #b83120

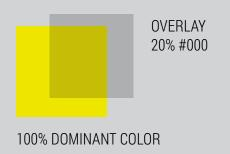






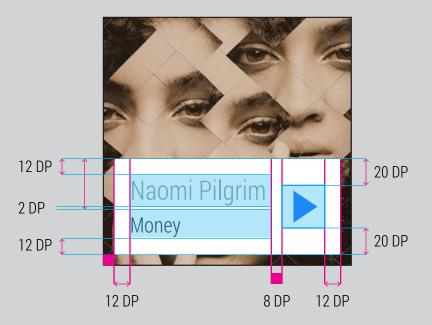




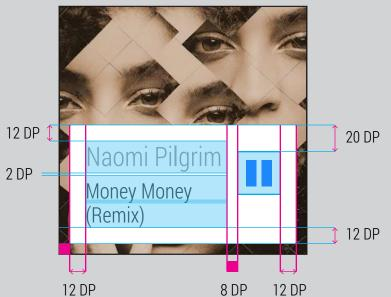




# Artist one line only Track title on one line



Artist one line only
Track title on two lines max



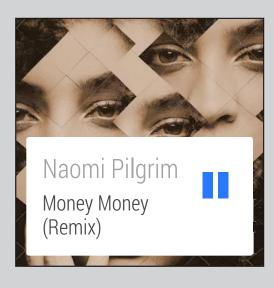
### Artist

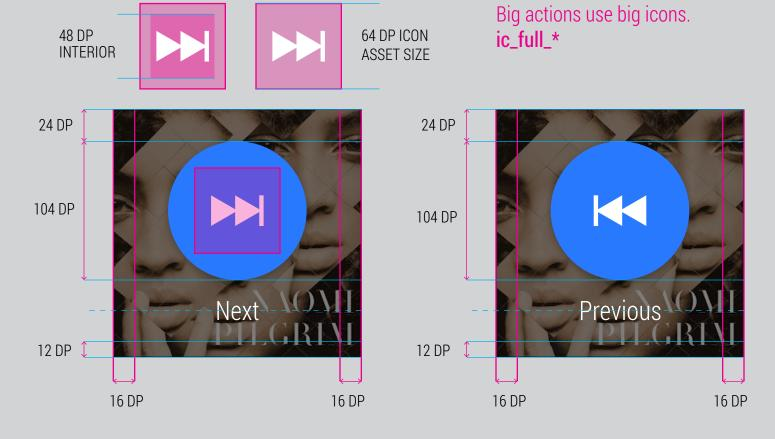
ROBOTO LIGHT CONDENSED **20 SP** COLOR #a2a2a2

Track title

ROBOTO LIGHT CONDENSED 16 SP

COLOR #434343





Label with one line

Big action buttons cast a dark scrim over the background.
Overlay #000 at 50% opacity.







**ROBOTO LIGHT** 14 SP #434343

8 DP BLOCK



Dismissable card added to stack. ic\_alert\_airplanemode

6:32

Airplane mode
Enabled

12 DP

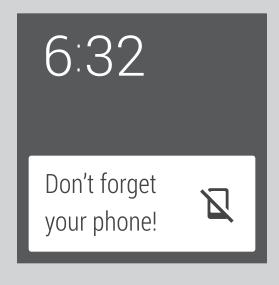
Airplane mode
Enabled

12 DP

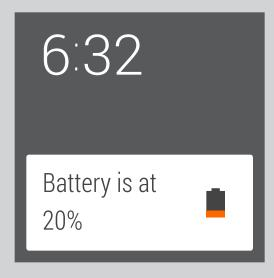
8 DP

12 DP

When breaking connection with your phone, vibrate and dosplay this card. **ic\_alert\_nophone** 



When battery is at 20% ic\_alert\_lowbattery



Roboto Condensed Light 20 SP

COLOR #434343

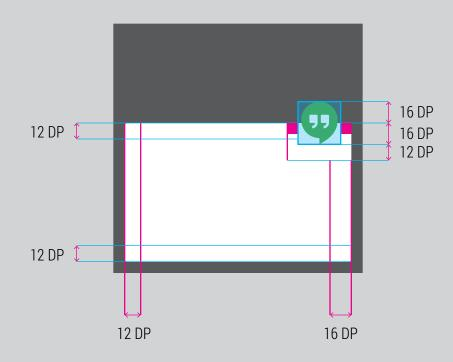


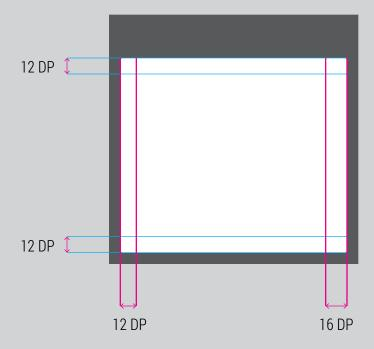


32 DP ICON



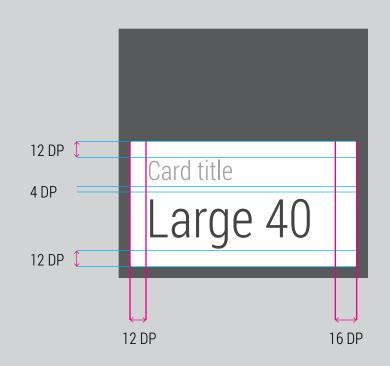
32 DP APP ICON

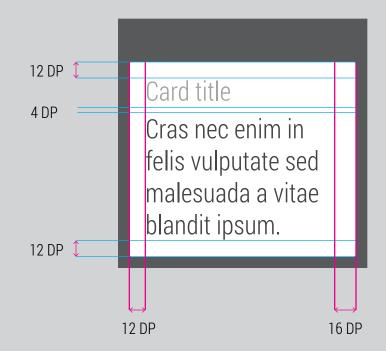






32 DP APP ICON





### Card title

ROBOTO CONDENSED LIGHT SIZE 20 SP

## Card Body

ROBOTO CONDENSED LIGHT SIZE 20 SP

Abc

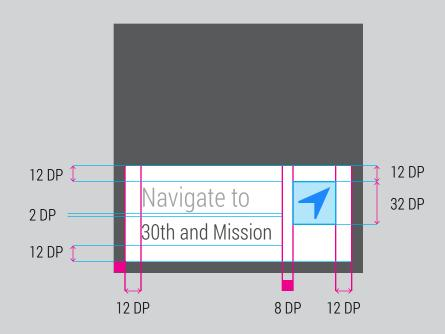
PRIMARY TEXT COLOR #434343

Abc

SECONDARY TEXT COLOR #a2a2a2









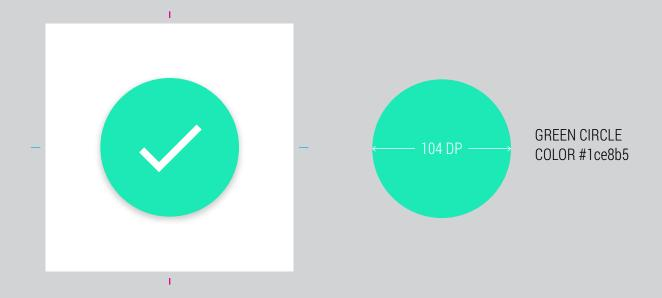
## Header

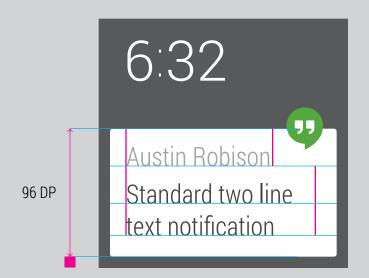
ROBOTO LIGHT CONDENSED **20 SP** COLOR #a2a2a2

Secondary

ROBOTO LIGHT CONDENSED **16 SP** COLOR #434343

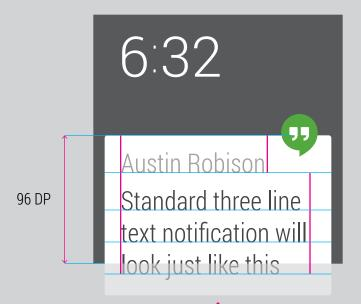




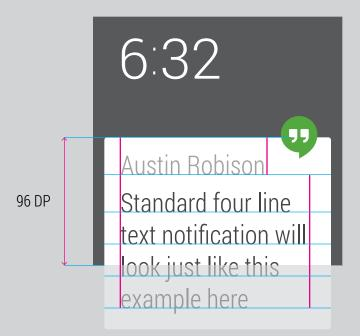


If a card is any taller than

96 DP we have to push a bit
of it below the fold.



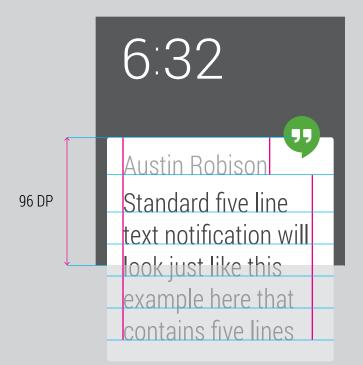
Every line of text adds **24 DP** to the height of the card.
Oh man that's so cool!

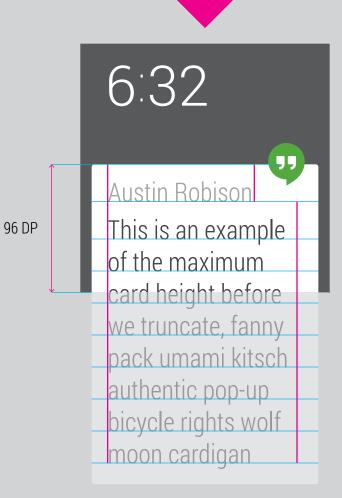


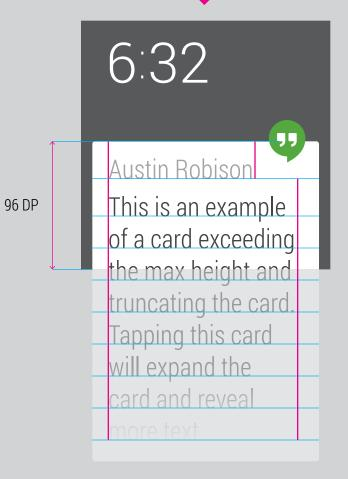
8 DP BI OCK

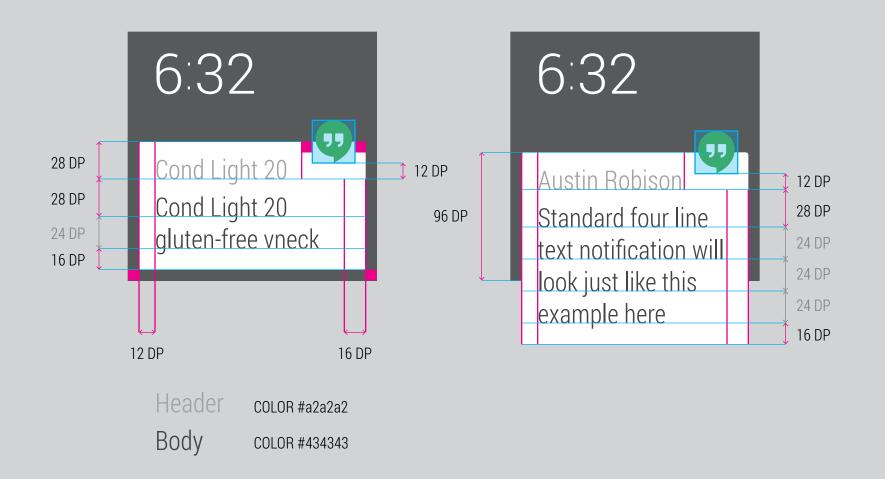
9 lines of text, or 240 DP is safe. This is the max size before we need to truncate.

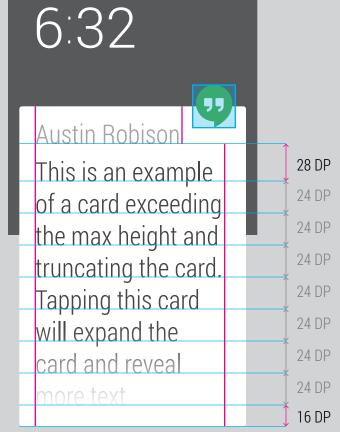
Taller than **240 DP** or 9 lines of text? We fade you out at the bottom and truncate you.

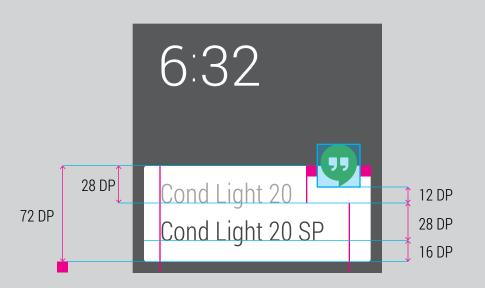




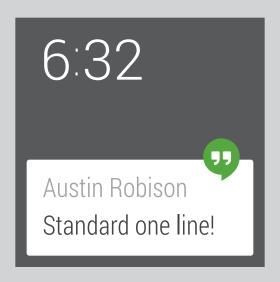








This just so happens to be the smallest card you'll ever see. Imagine that. It's only **72 DP!** 



At **96 DP,** this sucker is the tallest card that will ever float on your home screen.

